

NOOSA TRANSPORT STRATEGY

Traffic, Pedestrian and Parking Survey Data Collection Summary

Surveys and Data Collection

Surveys undertaken from 6:30am until 8:00pm on

- Wednesday 3rd January
- Saturday 17th February
- Wednesday 21st February

Type of Data collected

- Intersection Surveys
- Pedestrian Surveys
- Parking occupancy and duration of stay surveys
- Face to face interview surveys

Survey Days

Wednesday 3rd January 2018



Holiday Peak

Weather Conditions



- Xmas Holiday Peak
- Good weather

Saturday 17th February 2018

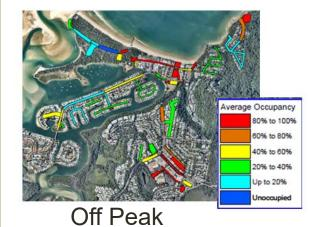


Weekend Peak



- Busy weekend w some small events
- Great surf conditions
- Good weather

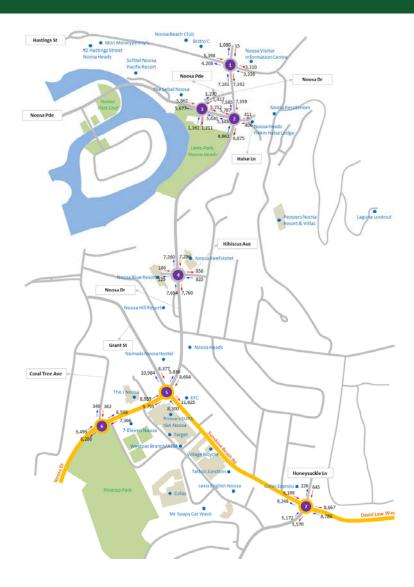
Wednesday 21st February 2018





Off peak – not school holidays
Heavy rain but great surf conditions

Locations of traffic counts

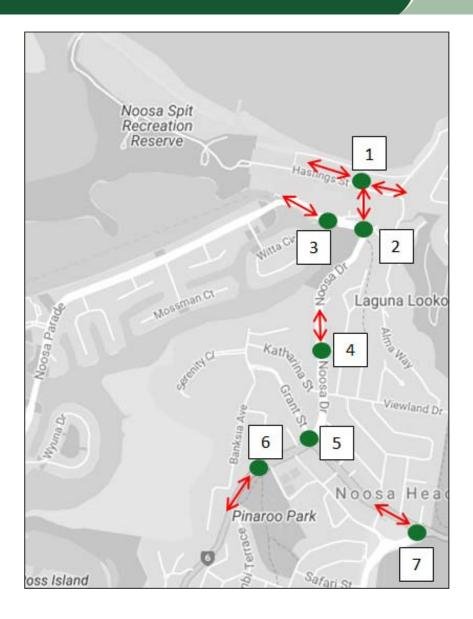


- 1. Noosa Dr with Hastings St
- 2. Noosa Dr with Noosa Pde and Halse Lane
- 3. Noosa Pde with Car Park Access
- 4. Noosa Dr with Hibiscus Ave and Car Park Access
- 5. Noosa Dr with Sunshine Beach Rd and Grant St
- 6. Noosa Dr with Coral Tree Ave
- Sunshine Beach Rd with David Low Way and Honeysuckle Lane

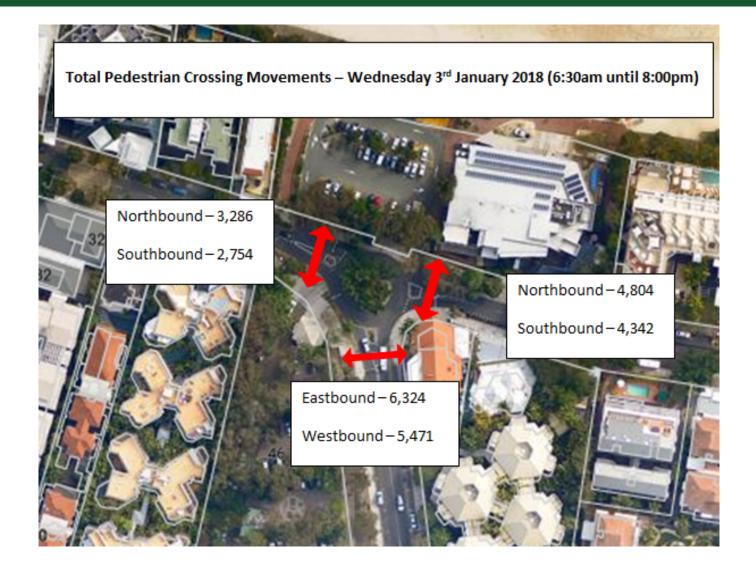
Total Traffic Flows

Total Traffic Flows (vehicles) 6:30am until 8:00pm

Intersection No.	3 rd January	17 th February	21 st February
1 west	9,606	9,925	5,768
1 east	6,646	8,690	5,234
2 north	14,513	15,985	9,566
3 west	11,539	11,422	7,730
4 north	14,556	15,732	9,169
6 south	11,781	10,235	7,347
7 west	18,356	17,395	13,290

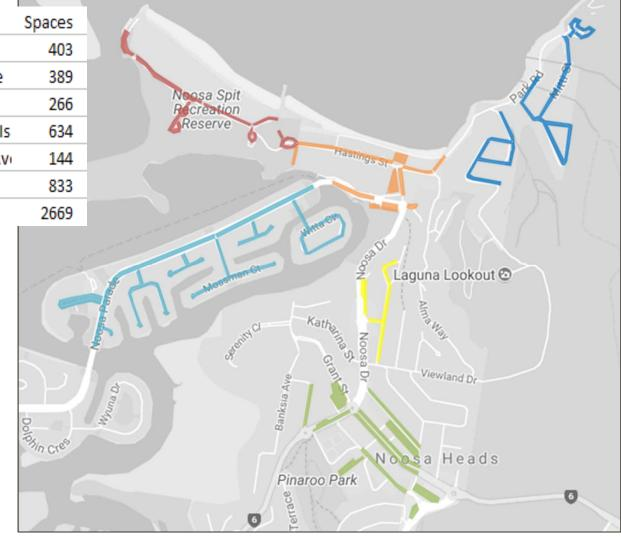


Pedestrian Movements



Overall Summary of Parking Availability

Location	Spaces	
Noosa Woods	403	
Hastings St + Noosa Parade	389	
National Park	266	
Noosa Parade Residential Is	634	
Noosa Dr + Edgar Bennet Av	144	
Noosa Junction	833	
Total	2669	



Parking Occupancy and Duration of Stay

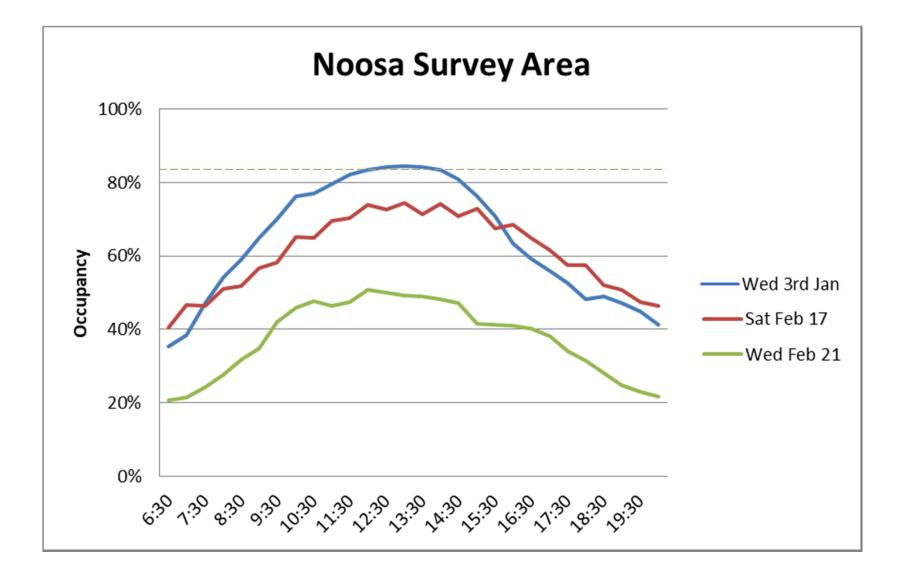
Table 1 - Peak Occupancy

Survey Date	Noosa Heads		Noosa Junction			
	Peak	Time	792 Spaces	Peak	Time	977 Spaces
Wednesday 3 rd January	99%	10:30am	784	76%	2:00pm	741
Saturday 17 th February	94%	10:00am	748	64%	2:00pm	627
Wednesday 21 st February	52%	12 noon	410	68%	12 noon	669

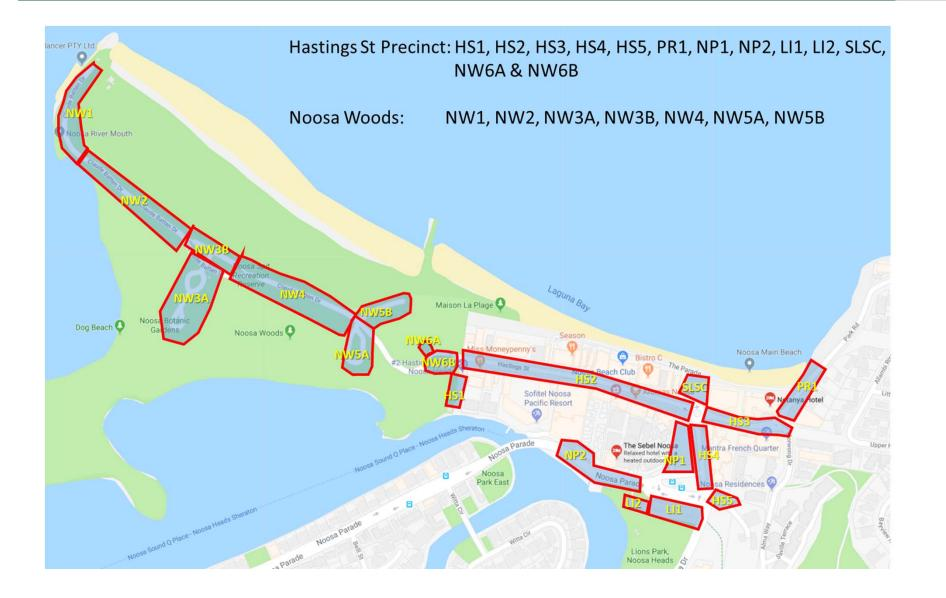
Table 2 – Duration of Stay

Noosa Heads	Survey Day			
Parking Areas	Wed 3 rd January	Sat 17 th February	Wed 21 st February	
Average Occupancy	83%	83%	41%	
Average Duration of Stay	1:53	1:44	1:35	

All Survey Areas – 2,669 parking spaces Junction, Hastings St, Woods, Residential Area and National Park

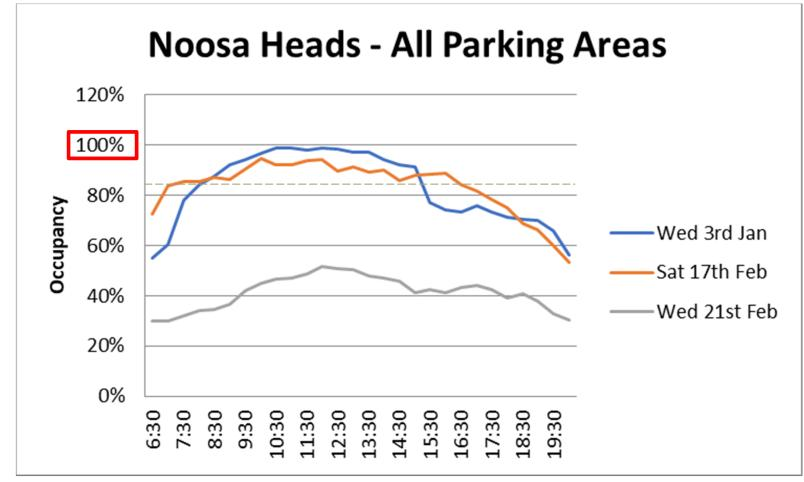


Noosa Heads Precinct - Survey Areas Duration of Stay (DoS)

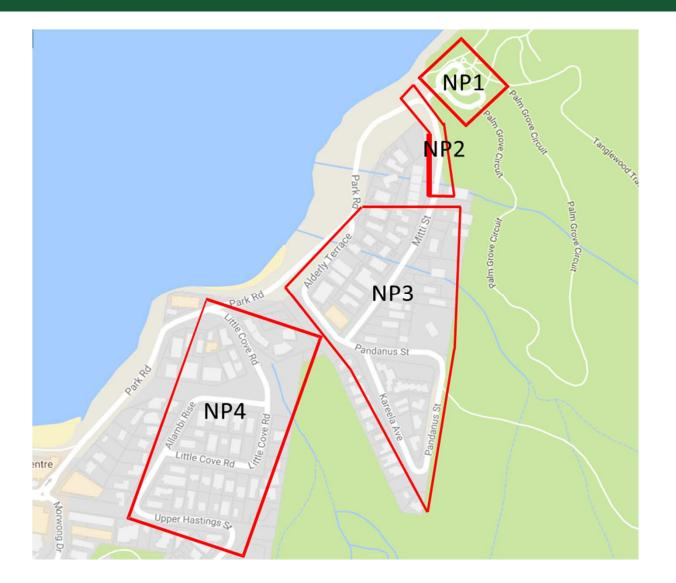


Noosa Heads Precinct - Parking Occupancy

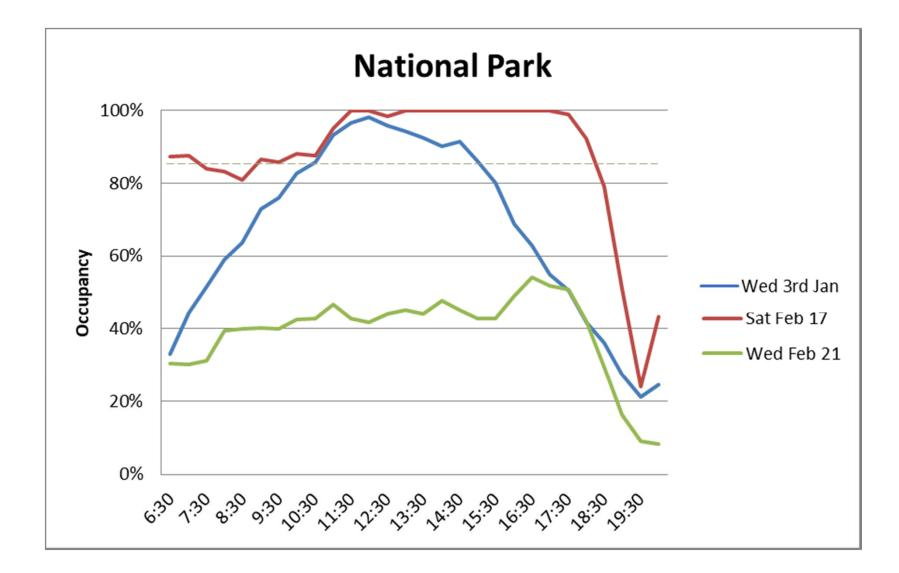
Greater than 85% Occupancy across all parking areas in Noosa Heads achieved generally between 9am – 330pm in peak periods



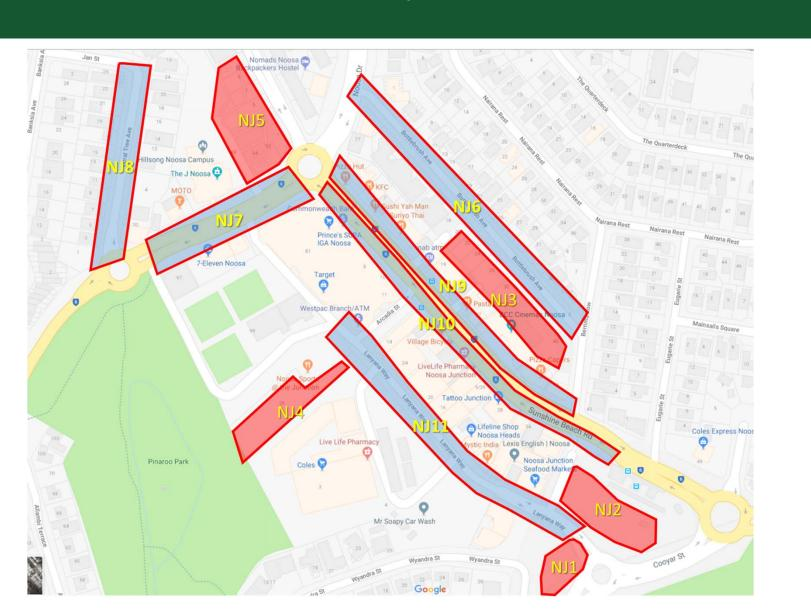
Noosa National Park Survey Areas



Noosa National Park Occupancy

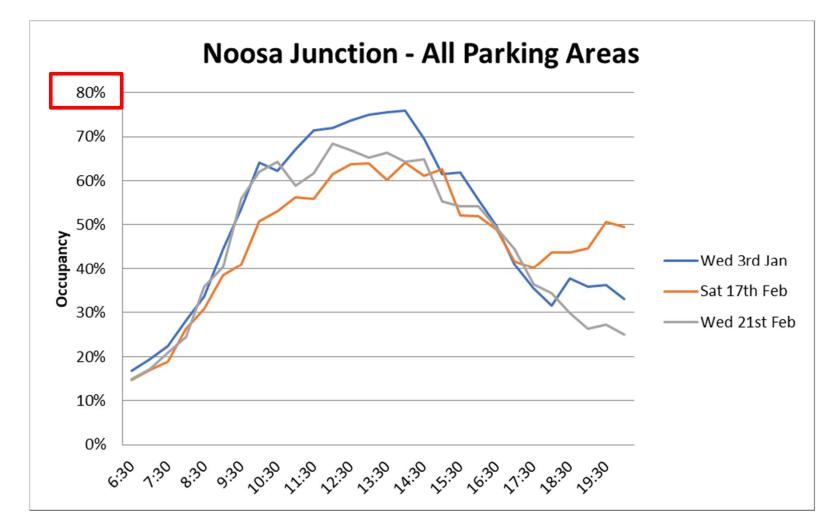


Noosa Junction Survey Areas



Noosa Junction Parking Occupancy

Lower peak occupancies recorded in Noosa Junction



Average Occupancy – Wed 3rd January



Noosa Parking Survey - 3 January 2018 Noosa Heads Precinct Occupancy by Zone at 12:00

Average Occupancy – Wed 3rd January

8:00am



1:00pm



6:00pm





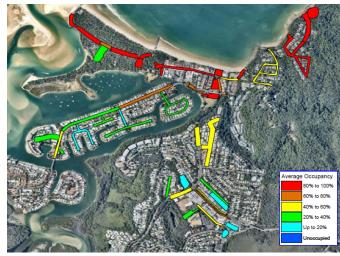
Average Occupancy – Sat 17th February



Noosa Parking Survey - 17 February 2018 Occupancy by Zone at 12:00

Average Occupancy – Sat 17th February

8:00am



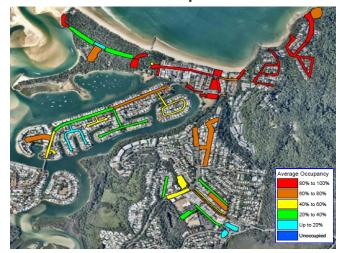




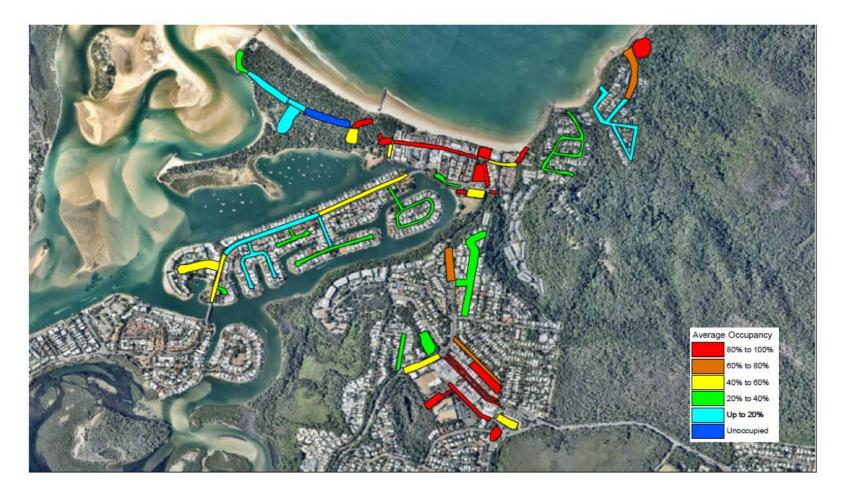
1:00pm



6:00pm



Average Occupancy – Wed 21st February



Noosa Parking Survey - 21 February 2018 Occupancy by Zone at 12:00

Average Occupancy – Wed 21st February

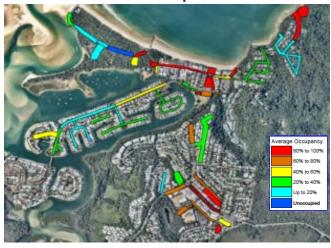
8:00am



3:00pm



1:00pm

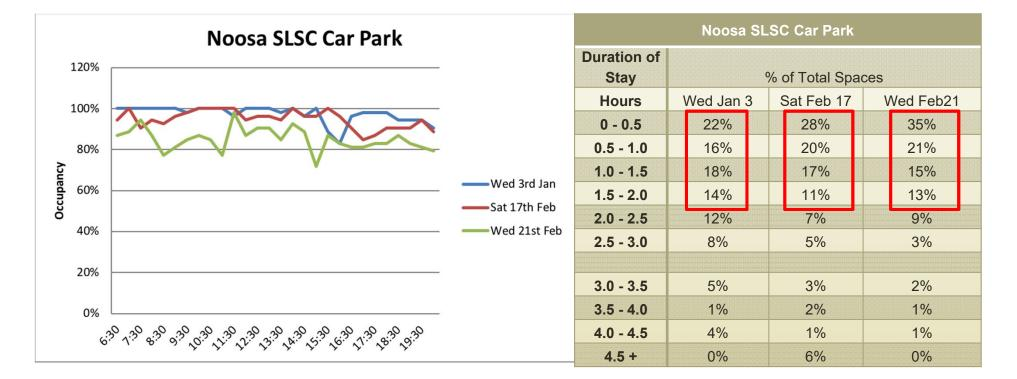


6:00pm



Noosa Surf Club

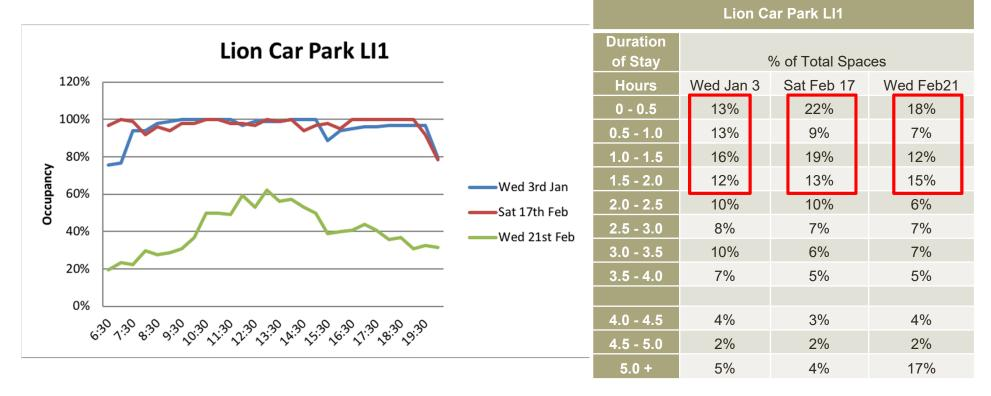




Less than 2hrs -	70%	76%	84%
Average DoS	1:46	1:47	1:23

Lions Car Park



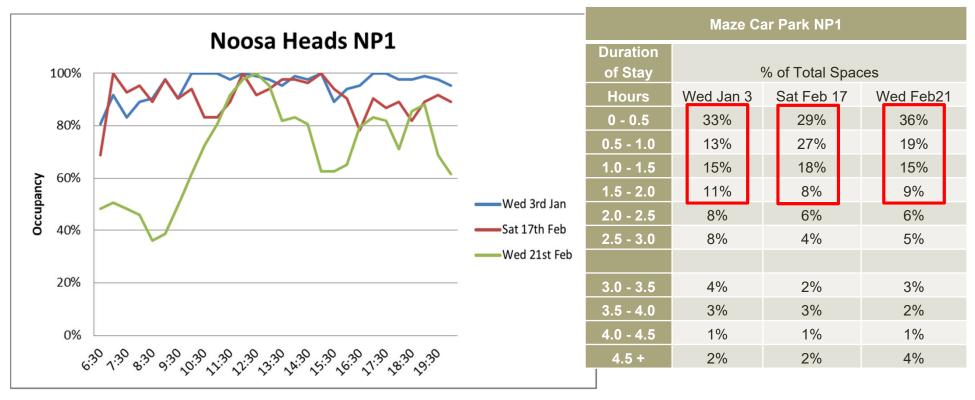


Less than 2hrs -	- 54%	63%	53%
Average DoS	2:24	2:09	3:02

Maze Car Park



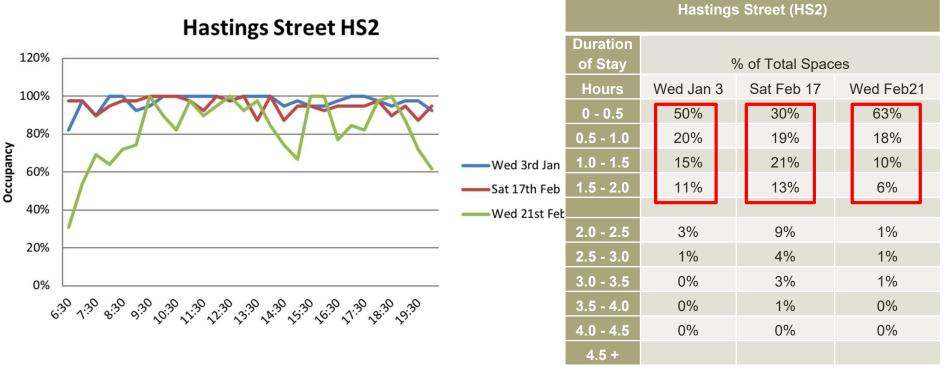
Existing Time Restriction 3 hours between 8am and 5pm Total 83 Spaces



Less than 2hrs -	- 72%	82%	79%
Average DoS	1:39	1:29	1:32

Hastings Street

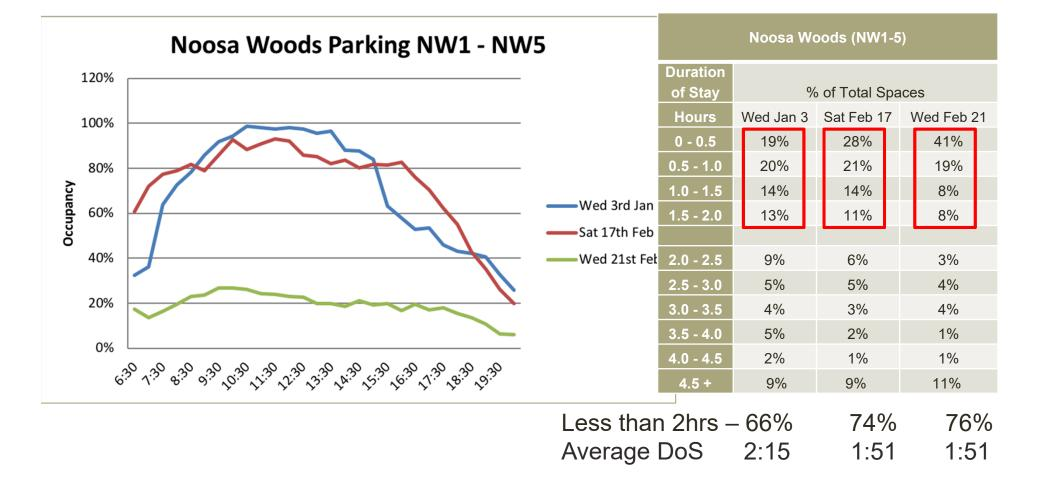
Existing Time Restriction 2 hours between 8am and 5pm Total 39 Spaces



Less than 2hrs –	96%	83%	97%
Average DoS	0:59	1:26	0:53

Woods Car Parking Areas

No time restrictions Total 371 Spaces



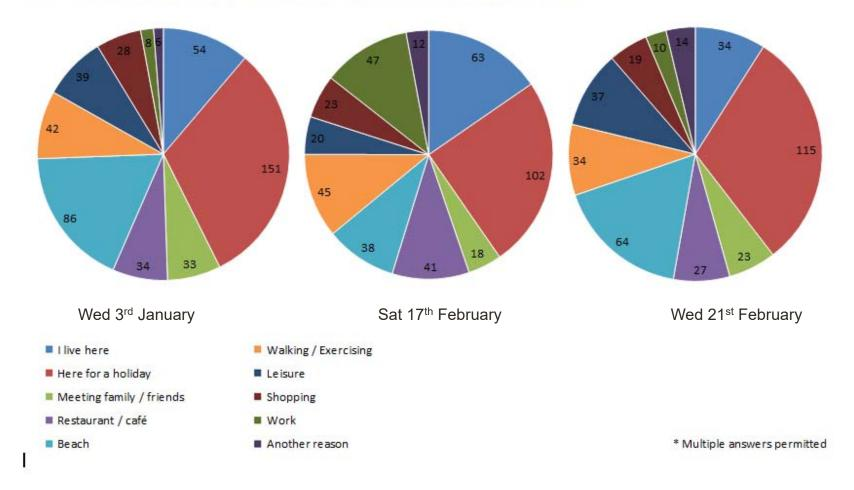
Face to Face Interview Surveys

□ Surveys conducted between 7:00am and 8:00pm on survey days

- □ 13 Questions taking about 5-7 minutes
- □ Interviewers located at;
 - beach near SLSC tower
 - police beat
 - Noosa woods
 - roving

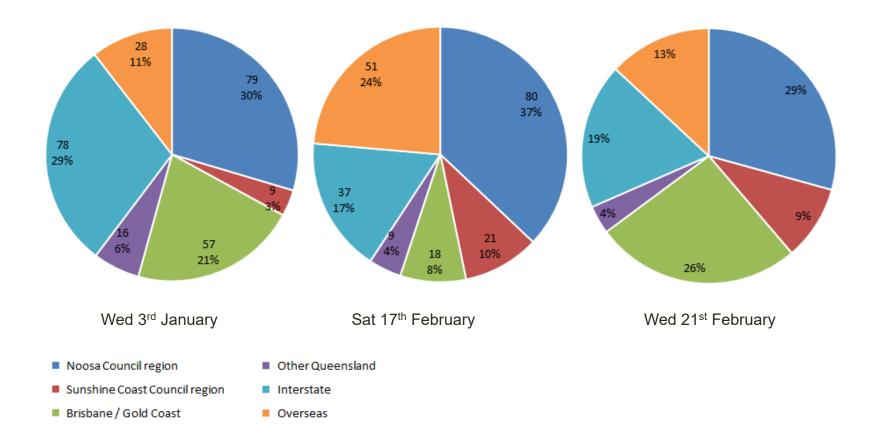
Date	Number of Surveys
Wed 3 rd January	269
Sat 17 th Feb	222
Wed 21 st Feb	216
Total	707

Q1 Would you please tell me why you are generally here in this area today?



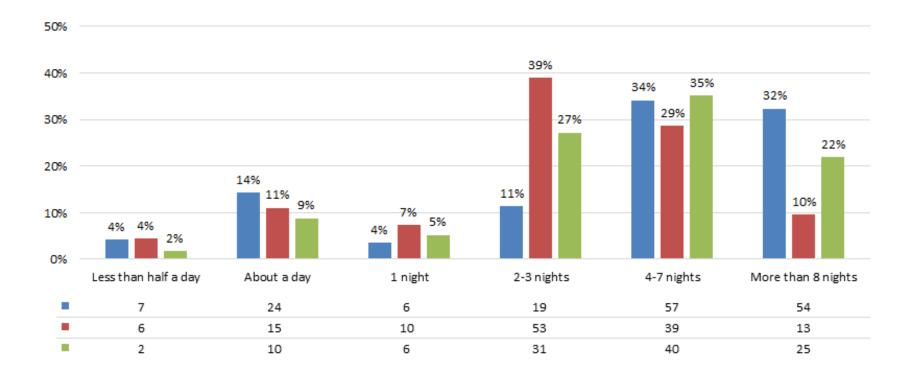
Majority of respondents there for a holiday, going to the beach or live in the area

Q2 Where do you usually reside?



Noosa residents consisted of 29-37% of respondents

Q3 As part of your entire stay, how long do you plan to stay in Noosa or the surrounding area?



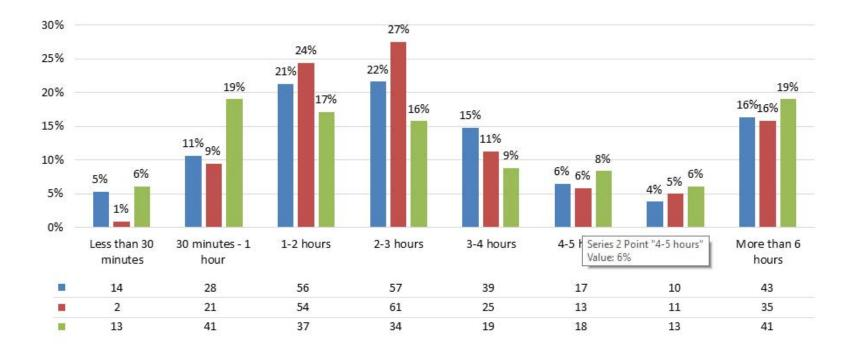
Saturday 3rd January

Saturday 17th February

Wednesday 21st February

* Visitors to Noosa only

Q4 How long do you plan to stay in the Hastings Street / Noosa Woods area today?



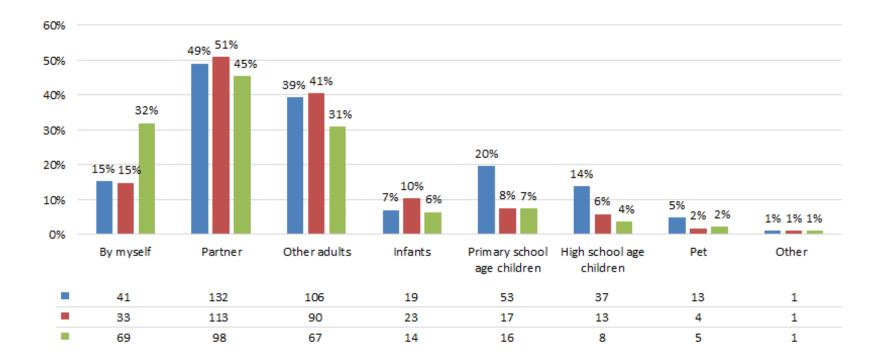
Saturday 3rd January

3

- Saturday 17th February
- Wednesday 21st February

Majority of respondents stayed between 1-3 hours





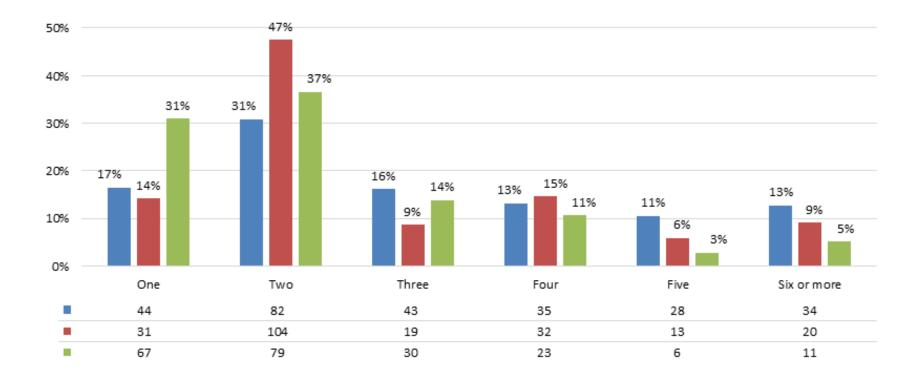
Saturday 3rd January

Saturday 17th February

Wednesday 21st February

* Multiple answers permitted

Q6 Including yourself, how many are in your group here today?

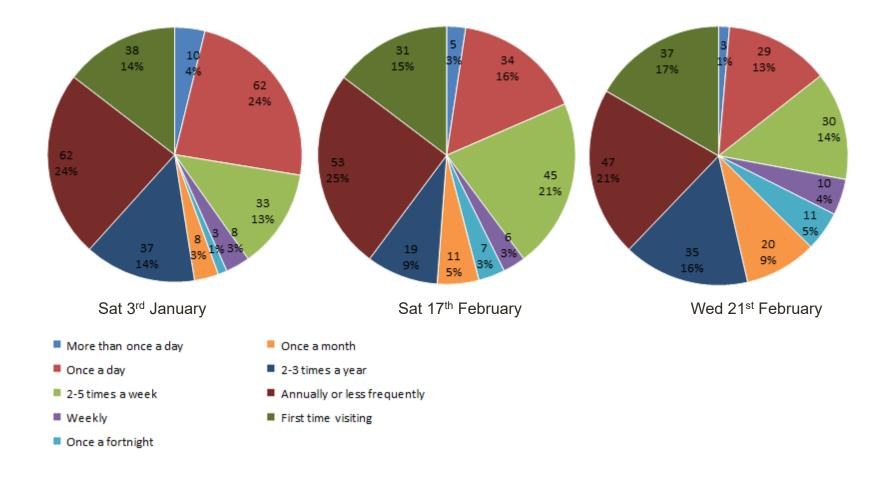


Saturday 3rd January

Saturday 17th February

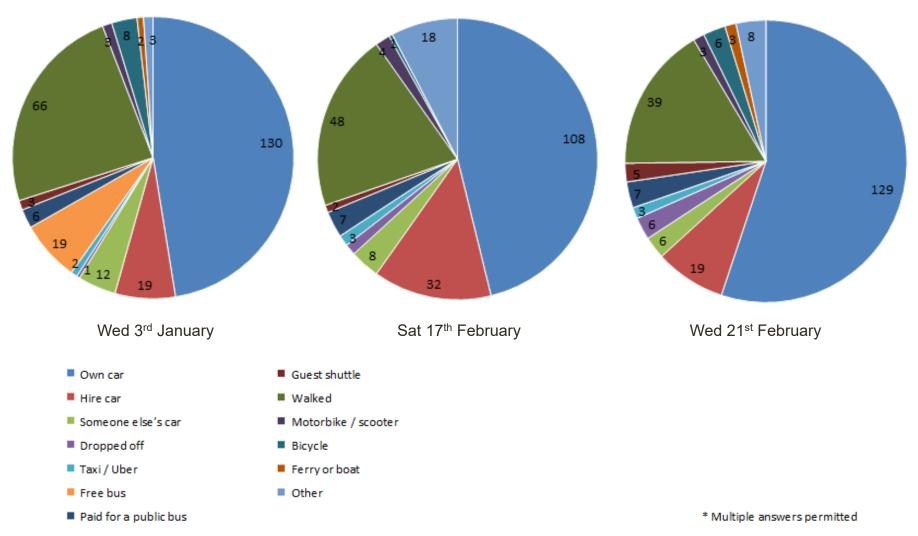
Wednesday 21st February

Q7 How often do you come to the Hastings Street / Noosa Woods / Beach area?



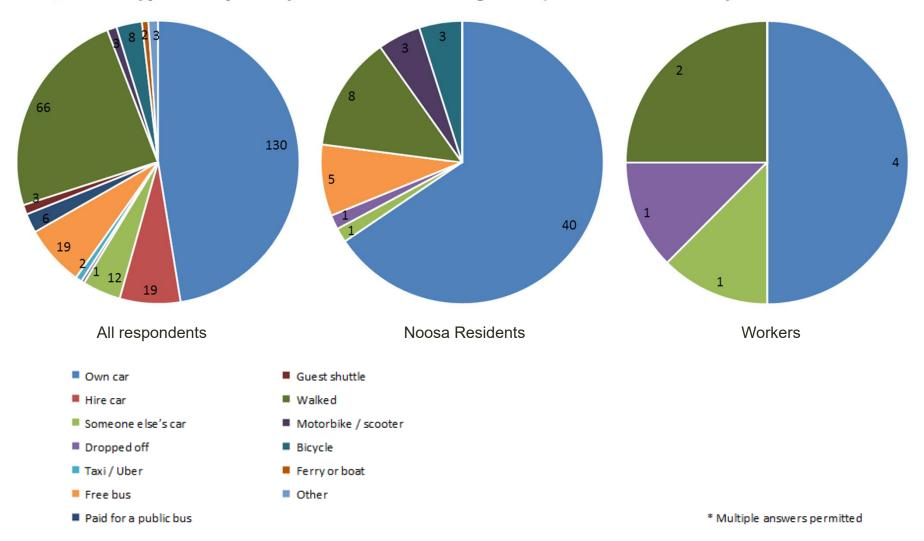
Mode of Transport – All Respondents

Q8 What type of transport did you use to come to Hastings Street / Noosa Woods area today?



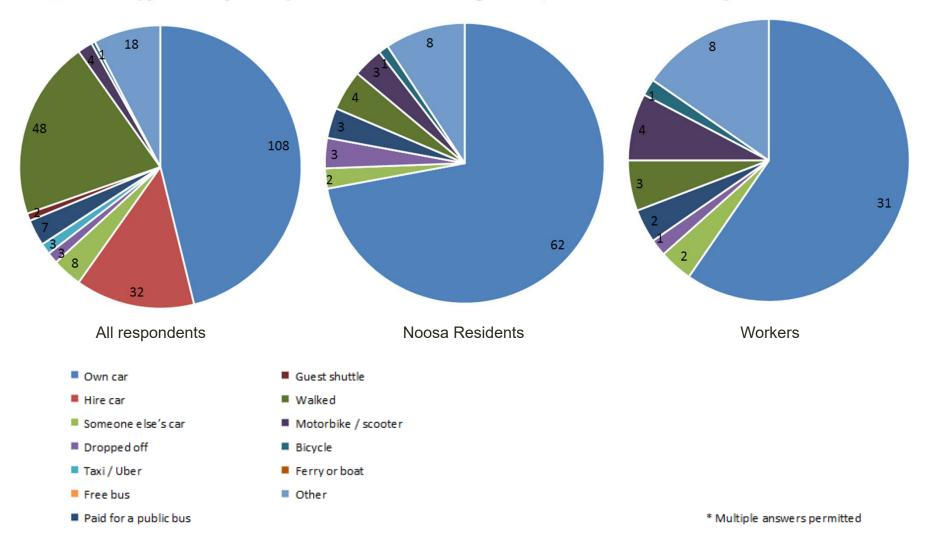
Mode of Transport – Wed 3rd January

Q8 What type of transport did you use to come to Hastings Street / Noosa Woods area today?

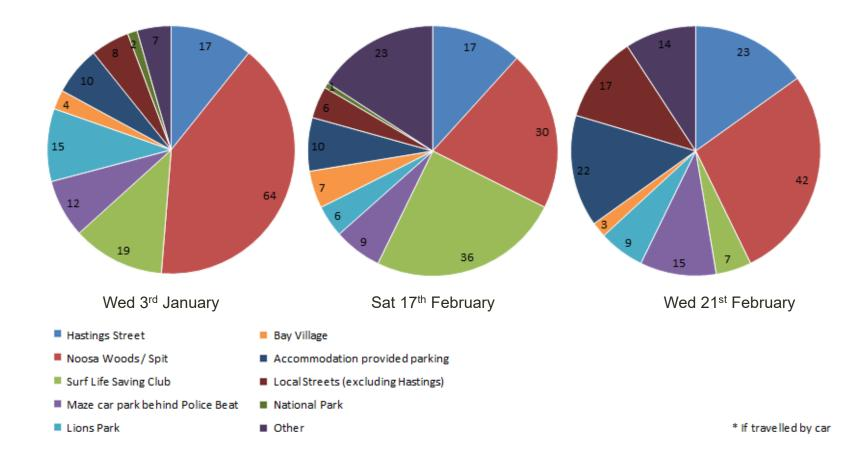


Mode of Transport – Wed 21st February

Q8 What type of transport did you use to come to Hastings Street / Noosa Woods area today?



Q9 Where did you park today?

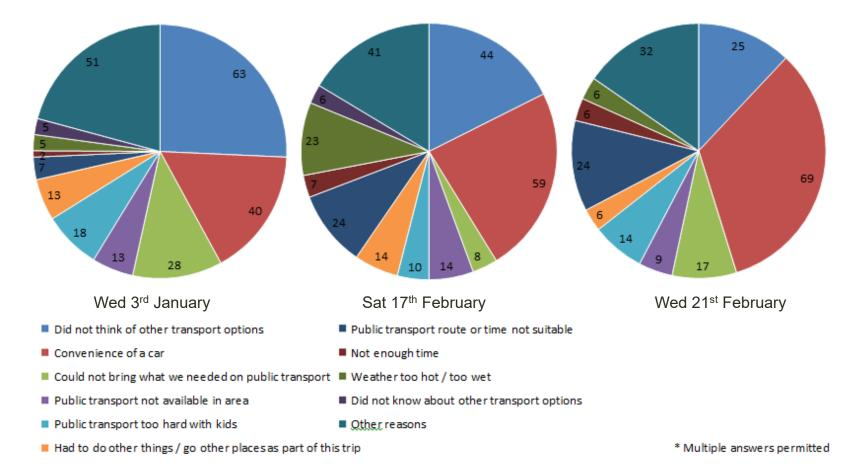


Q10 When you were preparing to come here today, did you consider alternative transport to a car?

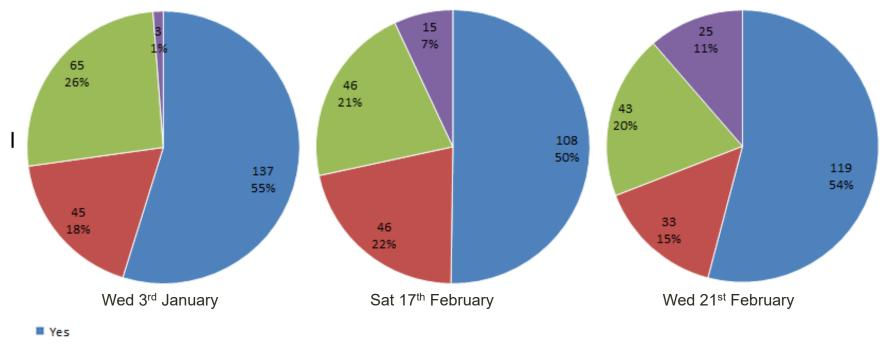


* If travelled by car

Q11 Can you tell me why you chose to use your car today?



Q12. Is there public transport within a short walk of your accommodation / home for your journey today?



No

Don't know

Not applicable

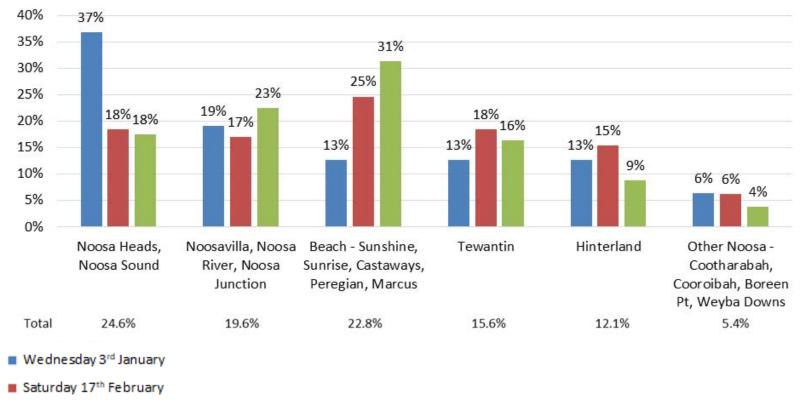
Q13 To what extent are you familiar with the free and paid bus options for getting here?



- Very familiar
- Somewhat familiar

Not at all familiar

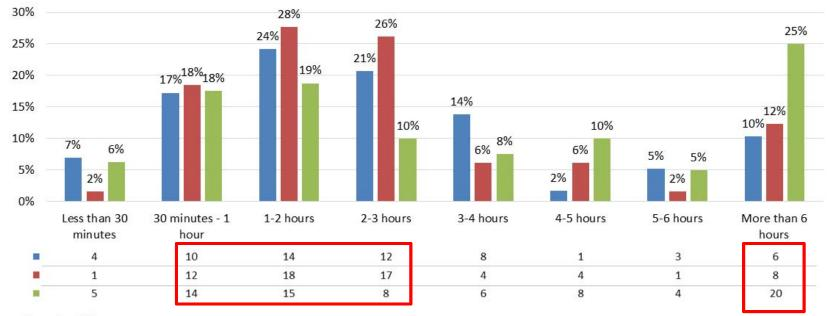
Noosa Residents – place of residence



Wednesday 21st February

Noosa Residents respondents' origins were evenly distributed across Shire

Noosa Residents - Length of Stay



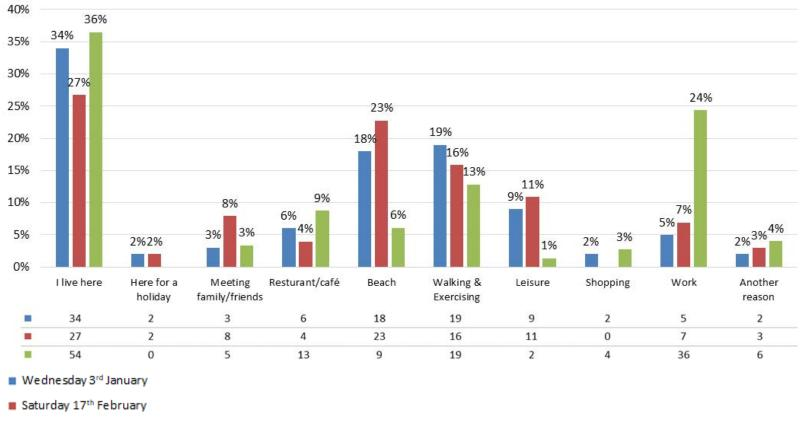
Saturday 3rd January

Saturday 17th February

Wednesday 21st February

Noosa residents stayed between 30mins to 3hrs

Noosa Residents - Reasons why there



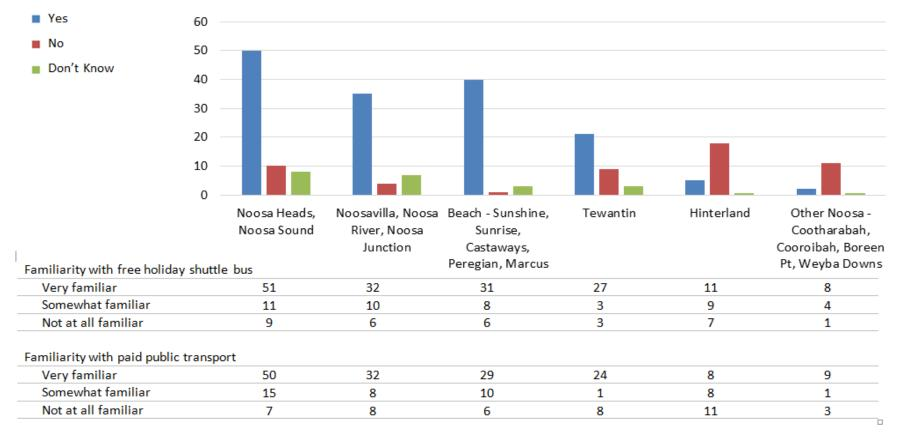
Wednesday 21st February

4

Noosa residents mainly came to the precinct for the beach, walking/exercising and to work

Noosa Residents – familiarity with transport options

Is there public transport within a short walk of your home for your journey today?

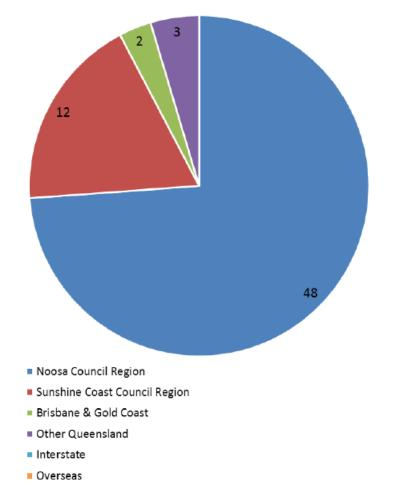


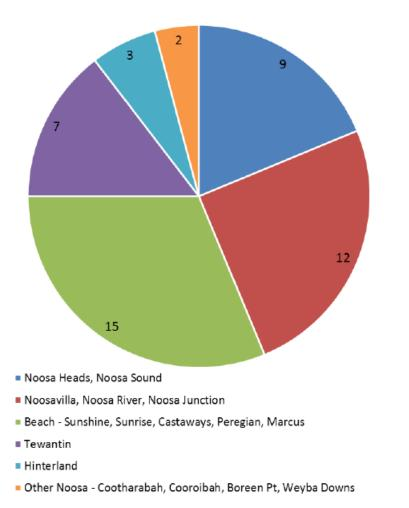
(data from the three survey days has been combined)

The majority of Noosa residents were very familiar with the free bus and PT

Workers – Place of residence

Q: Where do you usually reside? (workers only)

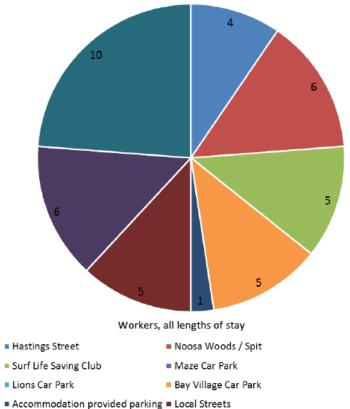




Almost half of workers interviewed were from Noosa Council area, primarily from coastal ⁵ locations

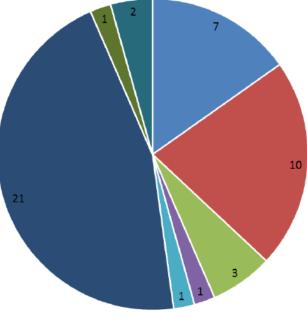
Workers – Where did you park?

Q: Where did you park today? (for those that used their car)



- Accommodation provided parking = Local Streets
- National Park
 Work provided parking
- Other

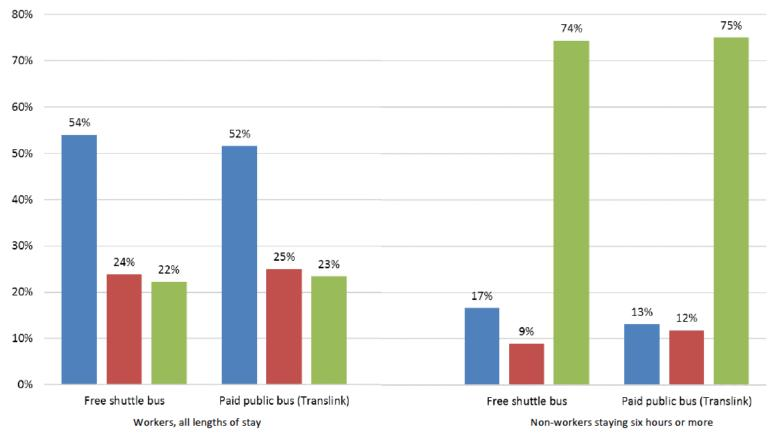
7



Non-workers staying six hours or more

Workers – familiarity with transport options

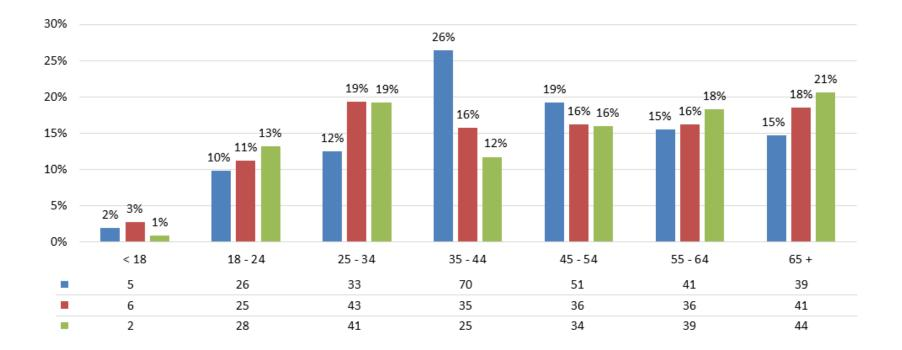
Q: To what extent are you familiar with the free and paid bus options for getting here?



📕 Very familiar 📕 Somewhat familiar 📕 Not at all familiar

The majority of workers were familiar with public transport options available, whilst longer stay non-workers were not

Q14 Which age group are you in?

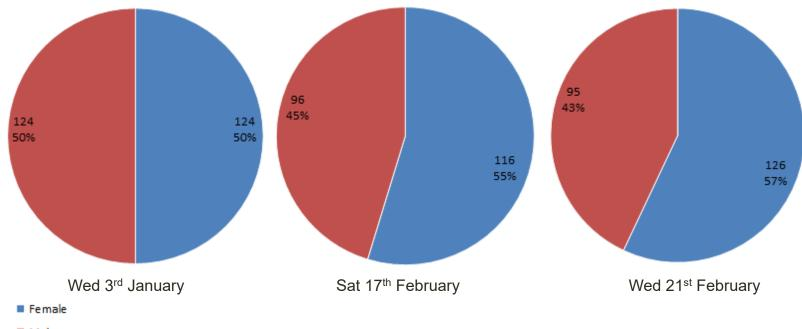


Wednesday 3rd January

Saturday 17th February

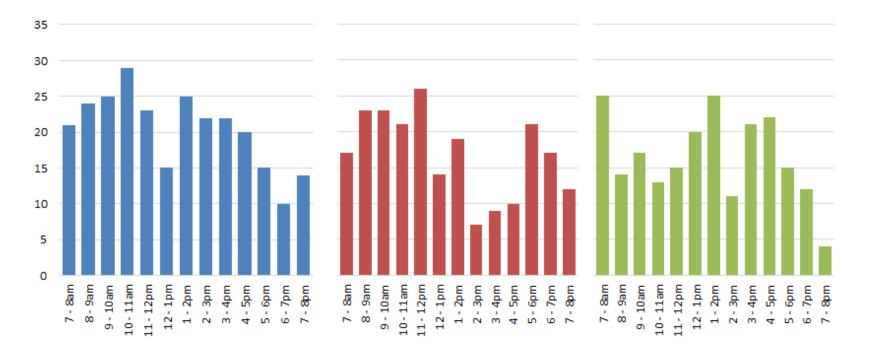
Wednesday 21st February

As part of the interviews, genders of the respondents were also recorded.



Male

The time of day was also recorded for each interview.



Wednesday 3rd January

Saturday 17th February

Wednesday 21st February